# **BMC Evolutionary Biology**



**Open Access** Research article

### The phylogeny of the social wasp subfamily Polistinae: evidence from microsatellite flanking sequences, mitochondrial COI sequence, and morphological characters

Elisabeth Arévalo\*1, Yong Zhu<sup>2</sup>, James M Carpenter<sup>3</sup> and Joan E Strassmann<sup>4</sup>

Address: <sup>1</sup>Department of Biology, Providence College, Providence, RI, 02918-0001, USA, <sup>2</sup>Department of Epidemiology and Public Health, Yale University, 60 College Street, P.O. Box 208034, New Haven, CT 06520-8034, USA, 3Division of Invertebrate Zoology, American Museum of Natural History, Central Park West at 79th Street, New York, NY 10024-5192, USA and 4Department of Ecology and Evolutionary Biology, MS 170, Rice University, 6100 Main St., Houston, TX 77005-1892, USA

Email: Elisabeth Arévalo\* - earevalo@providence.edu; Yong Zhu - Yong.Zhu@yale.edu; James M Carpenter - carpente@amnh.org; Joan E Strassmann - strassm@rice.edu

Published: 02 March 2004

BMC Evolutionary Biology 2004, 4:8

This article is available from: http://www.biomedcentral.com/1471-2148/4/8

© 2004 Arévalo et al; licensee BioMed Central Ltd. This is an Open Access article: verbatim copying and redistribution of this article are permitted in all media for any purpose, provided this notice is preserved along with the article's original URL.

Received: 30 September 2003 Accepted: 02 March 2004

#### **Abstract**

Background: Social wasps in the subfamily Polistinae (Hymenoptera: Vespidae) have been important in studies of the evolution of sociality, kin selection, and within colony conflicts of interest. These studies have generally been conducted within species, because a resolved phylogeny among species is lacking. We used nuclear DNA microsatellite flanking sequences, mitochondrial COI sequence, and morphological characters to generate a phylogeny for the Polistinae (Hymenoptera) using 69 species.

Results: Our phylogeny is largely concordant with previous phylogenies at higher levels, and is more resolved at the species level. Our results support the monophyly of the New World subgenera of Polistini, while the Old World subgenera are a paraphyletic group. All genera for which we had more than one exemplar were supported as monophyletic except Polybia which is not resolved, and may be paraphyletic.

Conclusion: The combination of DNA sequences from flanks of microsatellite repeats with mtCOI sequences and morphological characters proved to be useful characters establishing relationships among the different subgenera and species of the Polistini. This is the first detailed hypothesis for the species of this important group.

### **Background**

A robust phylogenetic tree is of paramount importance as a beginning point for many kinds of evolutionary studies [1-4]. Understanding the evolutionary history of a character can allow us to tease apart factors important for adaptation to a specific environmental condition from those due to history [5,6]. However, obtaining accurate phylogenetic relationships can sometimes be difficult. Historically, morphological traits were used in combination with the principles of cladistics [7,8] to elucidate phylogenetic relationships. Morphological traits require specialists who can detect sometimes minute differences between species, and such expertise requires years of training.

Nucleic acid sequence information, primarily from mitochondrial DNA (mtDNA) has allowed us to make enormous strides towards resolving phylogenies during the last twenty years [9-15]. But these sequence regions have

<sup>\*</sup> Corresponding author

the disadvantage that they are often not evolving at ideal rates to reveal histories of desired traits. The branching pattern of gene trees and species trees are not necessarily overlapping in time and proceed concurrently. Also, evolution of mtDNA genes might not necessarily correspond to the speciation process [4]. Mitochondrial DNA genes are essentially single linkage groups and might not reveal the actual whole organism phylogeny [16,17].

For nearly as long as sequence data have been available, there has been a heated debate about which kinds of data, molecular or morphological, provide the most accurate result when topologies obtained from different data sets are in conflict. Molecular data are undoubtedly considered by many to be more reliable than morphology (i.e., more likely to produce a "true" tree, e.g. [18]). It is clear that the perception of morphological data as inferior to molecular data also extends to value judgments on the quality of a particular morphological analysis based on how well the results of that analysis conform to the results of molecular analyses (e.g. [19]). Such standards are usually not applied to independent molecular analyses, which are also often in conflict with each other (e.g. [20]). No single particular data set may completely conform with our best estimate based on total evidence. The best estimator for a species phylogeny might therefore not necessarily depend on the sole use of one set of characters (morphological or molecular), but on a combination of different characters that can prove to be a better estimator of species trees [8,13,21-24].

Nuclear markers are independent from mitochondrial markers, and can be independent from each other if they are scattered through the genome. Nuclear genes represent a largely untouched resource for molecular systematics [25]. However, few nuclear genes, besides some rDNA sequences, have been used in phylogenetic studies [26]. The earliest molecular studies in Hymenoptera focused almost entirely on mitochontrial 16S rDNA [27-32]. More recently, the nuclear 28S rDNA gene has been used successfully for analyses of relationships within superfamilies, but with less success at higher taxonomic levels [33-36]. It has also been applied to social wasps [37], but its use is controversial [38]. Microsatellite loci are abundant, single copy, and widely distributed throughout the genome [39-41]. Few studies have used microsatellites to reconstruct phylogenies although they have been widely used for population genetic studies (e. g. [42-46]). Though their sequences are short and the repeat regions themselves are highly variable, sequence information from several microsatellite flanking regions can be combined for robust, informative and easily aligned characters that can help resolve difficult phylogenetic relationships. The single copy flanking sequences are much less variable than are numbers of repeats themselves, making them easier to align.

Here we present a phylogeny for a very important group of social wasps. Social insects of the order Hymenoptera constitute a highly diverged group, with cosmopolitan distributions. Because of the existence of different castes, division of labor, altruism, and a haplodiploid genetic system, these social insects represent a unique system to study kin selection [47-50]. The subfamily Polistinae (paper wasps) is the second largest of six subfamilies of the family Vespidae, and is entirely composed of social wasps. It is made up of four tribes (Polistini, Epiponini, Mischocyttarini and Ropalidiini), with 943 species ([51], unpublished). This group probably arose in the mid- to late Jurassic. Carpenter [51] has estimated that this group diverged from other Vespidae at the breakup of Gondwana, as much as 140 million years ago. A molecular study, which used microsatellite loci to establish the conservation and polymorphisms across different species of this subfamily, discovered interesting results for divergence times among species [52]. The divergence time for Polistes bellicosus and P. annularis was estimated to be between 10 to 80 million years. The divergence time for the entire tribe is larger than among the species of the genus Polistes and smaller than for the subfamilies of Vespidae (between 80 and 175 million years), and Vespinae and Polistinae probably split in the Mid Jurassic [52]. The tribe Polistini is the only one with a cosmopolitan distribution (Table 1). The genus Polistes was formerly subdivided into 12 different subgenera, either distributed in the New World (Fuscopolistes, Aphanilopterus, Palisotius, Epicnemius, Onerarius) or Old World (Gyrostoma, Stenopolistes, Nygmopolistes, Megapolistes, Polistella, Sulcopolistes and Polistes sensu stricto). More recently, seven of these subgenera have been synonymized [53], with one subgenus for the New World species (Aphanilopterus) and three for the Old World species (Gyrostoma, Polistella and Polistes sensu stricto). The New World subgenera were synonymized because two were found to be paraphyletic, a result not supported by the present study. The other three tribes, on the other hand, are either distributed in the New World (Epiponini, Mischocyttarini) or the Old World (Ropalidiini).

The subfamily Polistinae is characterized by two major behavioral groups, based on their mode of colony founding and mechanism of reproductive dominance [54,55]. Independent founding is characterized by small, simply constructed nests without a protective paper envelope, founded by a single queen or few queens, without the assistance of workers [56,57]. By contrast, swarm founding species have large colonies initiated by swarms consisting of multiple queens and a large number of workers [55].

Table I: List of Tribe (including subgenera, in the case of the Polistini tribe), species, locality and collector for all the specimens used in the study.

Tribe/Subgenera	Species	Locality of Origin	Donor <sup>I</sup>
Polistini/Fuscopolistes	Polistes bellicosus	USA	EA
Polistini/Fuscopolistes	Polistes apachus	USA	JMC
Polistini/Fuscopolistes	Polistes aurifer	USA	JMC
Polistini/Fuscopolistes	Polistes carolina	USA	PS/JES/DCQ
Polistini/Fuscopolistes	Polistes dorsalis	Texas	EA
Polistini/Fuscopolistes	Polistes metricus	USA	EA
Polistini/Fuscopolistes	Polistes fuscatus	USA	IMC
Polistini/Aphanilopterus	Polistes annularis	USA	JES/DCQ
Polistini/Aphanilopterus	Polistes buyssoni	Chile	JMC
Polistini/Aphanilopterus	Polistes canadensis	Venezuela	JES/DCQ
Polistini/Aphanilopterus	Polistes Ianio	Argentina	IMC
Polistini/Aphanilopterus	Polistes cavapyta	Argentina	IMC
Polistini/Aphanilopterus	Polistes exclamans	USA	EA
Polistini/Aphanilopterus	Polistes simillimus	Bolivia	IMC
Polistini/Aphanilopterus	Polistes crinitus americanus	Puerto Rico	JMC
· · ·	Polistes versicolor	Venezuela	JES/DCQ
Polistini/Aphanilopterus		S. Texas	-
Polistini/Aphanilopterus	Polistes instabilis		JES/DCQ
Polistini/Palisotius	Polistes major	USA	JMC
Polistini/Epicnemius	Polistes cinerascens	Argentina	JMC
Polistini/Onerarius	Polistes carnifex	Mexico	JES/DCQ
Polistini/Nygmopolistes	Polistes tenebricosus	Malaysia	JMC
Polistini/Megapolistes	Polistes rothneyi	Japan	JMC
Polistini/Megapolistes	Polistes jokahamae		FI
Polistini/Polistella	Polistes stigmus	Australia	JMC
Polistini/Polistella	Polistes snelleni	Japan	JMC
Polistini/Polistella	Polistes japonicus		FI
Polistini/P. sensu stricto	Polistes nimphus	Cavriglia	EA, FZ
Polistini/P. sensu stricto	Polistes chinensis		FI
Polistini/P. sensu stricto	Polistes dominulus	ltaly	EA, FZ
Polistini/P. sensu stricto	Polistes biglumis bimaculatus	M. Genevre	MCL
Polistini/P. sensu stricto	Polistes gallicus	Florence	EA, FZ
Polistini/P. sensu stricto	Polistes marginalis	South Africa	JMC
Mischocyttarini	Mischocyttarus alfkenii	Venezuela	JES/DCQ
Mischocyttarini	Mischocyttarus immarginatus	Costa Rica	JMC
Mischocyttarini	Mischocyttarus melanarius	La Trinidad	UM
Mischocyttarini	Mischocyttarus mexicanus	USA	JMC
Mischocyttarini	Mischocyttarus pallidipectus	Costa Rica	ĴМС
Mischocyttarini	Mischocyttarus phthisicus	Puerto Rico	IMC
Mischocyttarini	Mischocyttarus mastigophorus	Costa Rica	JMC
Ropalidiini	Belonogaster juncea colonialis		MK
Ropalidiini	Parapolybia varia		ST
Ropalidiini	Ropalidia latebalteata	Malaysia	JMC
Ropalidiini	Ropalidia socialistica	· iaia/sia	FI
Ropalidiini	Ropalidia fasciata		FI
Ropalidiini	Ropalidia sp.	Malaysia	ST
Ropalidiini	Ropalidia romandi	i iaiaysia	FI
	Apoica pallens	Venezuela	JES/DCQ
Epiponini Eninomini		Venezuela	• <del>.</del>
Epiponini Eninomini	Agelaia multipicta		JES/DCQ
Epiponini Eninomini	Angiopolybia pallens	Peru	CRS
Epiponini Eninomini	Parachartergus colobopterus	Venezuela	JES/DCQ
Epiponini	Parachartergus fraternus	Venezuela	JES/DCQ
Epiponini	Protopolybia exigua	Venezuela	CRH
Epiponini	Protonectarina sylveirae	Brazil	JES/DCQ
Epiponini	Brachygastra augusti	Venezuela	JES/DCQ
Epiponini	Brachygastra mellifica	South Texas	JES/DCQ
Epiponini	Brachygastra lecheguana	Argentina	JMC
Epiponini	Brachygastra bilineolata	Trinidad	JMC
Epiponini	Polybia occidentalis	Venezuela	JES/DCQ

Epiponini

IES/DCO Epiponini Polybia ignobilis Venezuela Epiponini Polybia emaciata Venezuela **IES/DCQ** Epiponini Polybia rejecta Venezuela **IES/DCQ** Epiponini Polybia raui Panama IMC Epiponini Polybia ruficeps Argentina JMC Epiponini Polybia scrobalis French Guiana JMC Epiponini Polybia affinis French Guiana JMC JES/DCQ Epiponini Synoeca septentrionalis Venezuela Venezuela Epiponini Metapolybia cingulata JES/DCQ

Venezuela

Table 1: List of Tribe (including subgenera, in the case of the Polistini tribe), species, locality and collector for all the specimens used in the study. (Continued)

The independent-founding group is made up of five genera: *Polistes, Mischocyttarus, Belonogaster, Parapolybia,* and some species of *Ropalidia*. Colonies are initiated by one or several inseminated egg-layers and no workers. Egg layers go through a solitary phase after insemination (few days to months). Soon after nest initiation, one fertilized female becomes the sole egg-layer. These groups of species are characterized by small colony sizes (rarely more than 50 adult wasps) and the lack of a protective envelope on the nest [56,58,59]. Reproductive dominance in this group is at least partly maintained through aggression by the queen.

Eþiþona niger

The swarm-founding group is made up of 20 genera of the tribe Epiponini, the genus *Polybioides*, and some *Ropalidia* species. Colonies are initiated by a large number of workers and a small number of egg-layers. There is no colony phase without workers. Workers choose the site and built the nest while egg-layers wait. Swarm founding wasps characteristically have large colony sizes (usually over 50 adult wasps), and nests are often provided with a protective envelope. Reproductive dominance in this group is obtained through worker aggression on potential queens, and there is a tendency towards morphological castes in some but not most species [50,55].

Many behavioral, ecological and evolutionary questions in this group could be asked in a phylogenetic framework including characteristics of nest structure [5,60,61], reproductive strategies [62-64], and solutions to potential conflicts of interest among colony members [57,65,66].

For the present study, we used a combination of nuclear (three microsatellite loci flanking regions and a coding system generated by the different repeat motifs, with priming sites largely conserved throughout the Polistinae subfamily; [52], adult morphological [2,53,67], larval [68-76], behavioral [77] and mitochondrial (COI) characters to obtain a better understanding of the relationships in this group. A study by Zhu et al. [78] used a subset of the characters and species presented in this study. The use

of these characters was to reconstruct the evolution of microsatellite repeats within the Polistinae subfamily. For the completion of that study, the best tentative tree available at that time was used in order to establish the evolution of these microsatellite repeats in an explicitly phylogenetic perspective.

**CRH** 

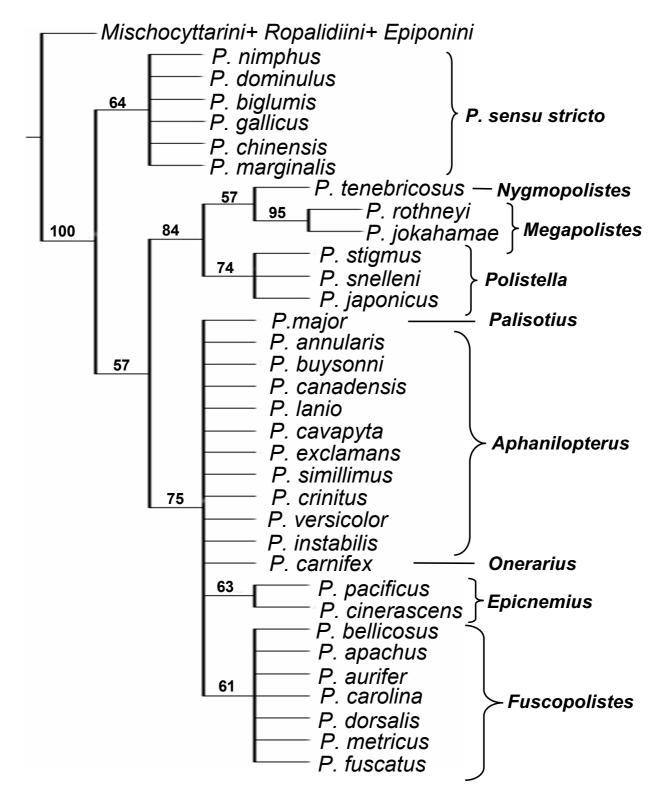
With this study we investigate two phylogenetic hypotheses. First, we wanted to test whether or not the subgenera of *Polistes* of Richards [79] are monophyletic. For this, we used 33 species of *Polistes* and 36 species in the outgroup, the Epiponini, Ropalidiini and Mischocyttarini. Second, we evaluated the phylogenetic relationships within and among the other three Polistinae tribes, Epiponini, Ropalidiini and Mischocyttarini, using the 33 species of the tribe Polistini as an outgroup.

### Results

#### Polistini

Morphological characters alone showed little resolution in the Polistini at the species level, instead supporting most of the subgenera as monophyletic – but not all (Fig. 1). New World species as a whole were monophyletic with a bootstrap support of 75% while Old World species were paraphyletic. Of the subgenera, *Polistes sensu stricto*, *Megapolistes*, *Polistella*, *Epicnemius* and *Fuscopolistes* were all supported as monophyletic with bootstraps of 64%, 95%, 74%, 63% and 61% respectively. But there was no resolution within these groups, and *Aphanilopterus* was not resolved as a group.

The COI, and microsatellite combined characters supported the subgenera *Megapolistes*, *Fuscopolistes*, and *Aphanilopterus* with bootstraps of 93%, 93%, and 70% respectively (Figure 2). Both *Polistella* and *Polistes sensu stricto* were mostly supported at 50% and 66%, but each left out one species. There was also considerable resolution within the supported subgenera. Thus, the independent molecular and morphological trees offered resolution in both different and overlapping parts of the tree and, where they were resolved, were not in conflict.



**Figure 1**Bootstrap analysis of morphological characters with 1000 replications for the 33 species of the Polistini, using 36 species of Mischocyttarini, Ropalidiini, and Epiponini as outgroups.

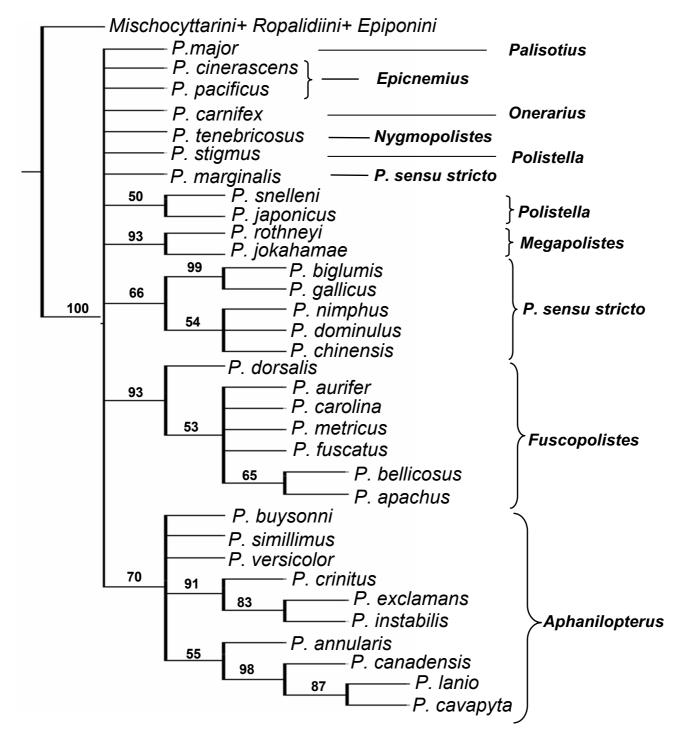


Figure 2
Bootstrap analysis of the combined molecular characters (COI and microsatellite sequences) with 1000 replications for 33 species of the Polistini, using 36 species of Mischocyttarini, Ropalidiini, and Epiponini as outgroups.

The overall combined tree topology (Figure 3) is much more resolved than what was observed with the independent-character phylogenies alone (Figs. 1 and 2). The New World clade is monophyletic with 62% bootstrap

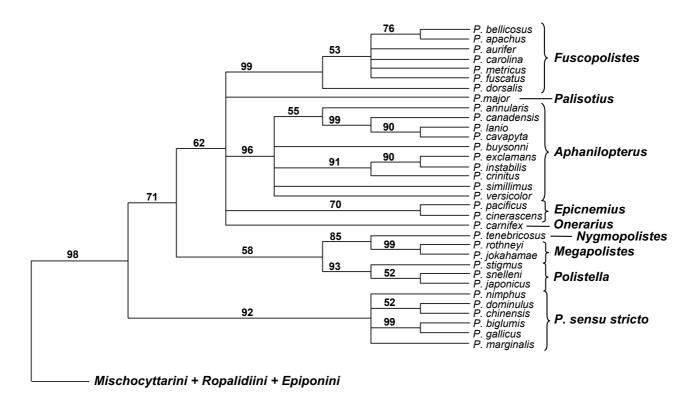


Figure 3
Bootstrap analysis of all characters with 1000 replications for the 33 species of the Polistini, using 36 species of Mischocyttarini, Ropalidiini, and Epiponini as outgroups.

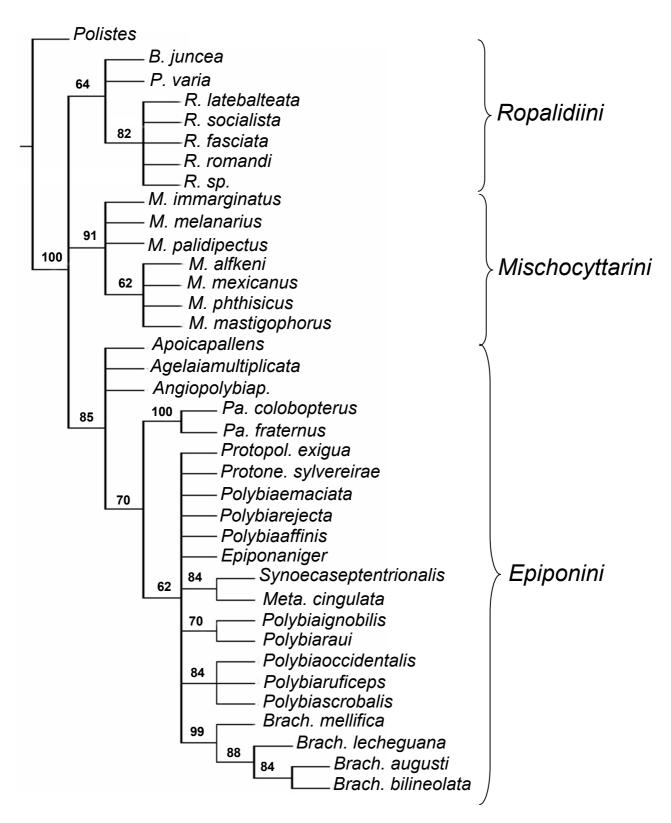
support. Although the support for this same clade was 75% in the morphological characters tree (Fig. 1), the combined tree provides a much more resolved phylogeny at the species level. The clade for the Old World *Polistes* is paraphyletic. All the subgenera for which we have 2 or more exemplars are supported. The Old World subgenera, *Megapolistes, Polistella,* and *Polistes sensu stricto* are supported with bootstraps of 99%, 93% and 92% respectively. The New World subgenera, *Fuscopolistes, Aphanilopterus* and *Epicnemius* are supported with bootstraps of 99%, 96% and 70% respectively.

#### Epiponini, Mischocyttarini, Ropalidiini

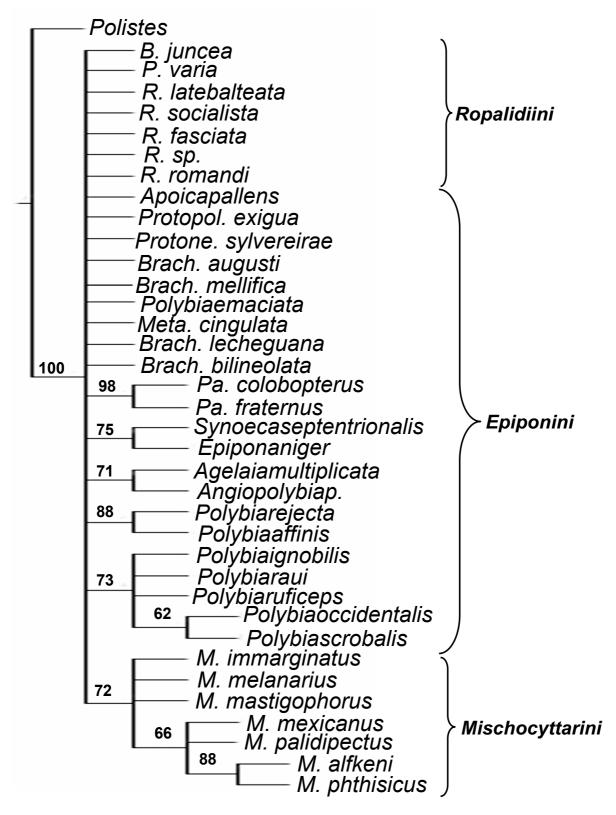
Morphological characters alone supported the Old World Ropalidiini and the New World Epiponini and Mischocyttarini with bootstraps of 64%, 85% and 91% respectively (Figure 4). All of the genera for which we had more than one species were also supported except for *Polybia*. There was little resolution within genera except for *Brachygastra*. However most genera were only represented by a few species.

The combined COI and microsatellite characters were largely uninformative on their own, though there was some grouping of epiponine species and resolution within the monophyletic *Mischocyttarus* (Figure 5).

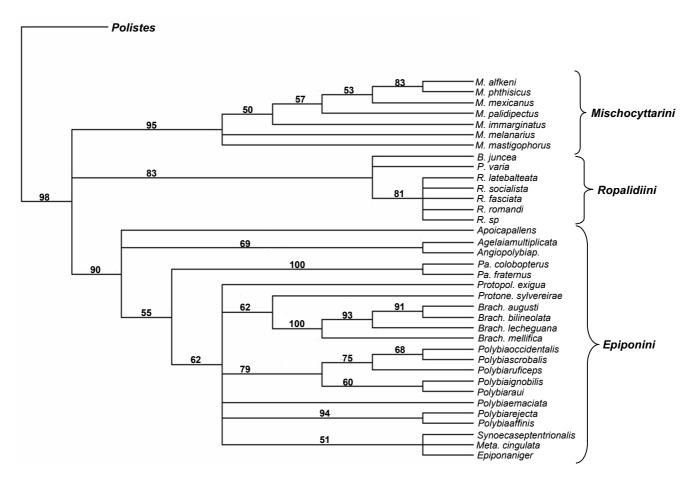
The combined tree is much more resolved than either separate analysis, and bootstrap supports are greater (Figure 6). Monophyly of Ropalidiini, Mischocyttarini, and Epiponini is supported at bootstrap levels of 83%, 95%, and 90% respectively. However the relationships between the tribes are not resolved. All genera for which we have more than one species are supported except for *Polybia* which is broken into three groups, among which relationships are not resolved (Figure 6). Relationships among genera within Ropalidiini and Epiponini are generally not well resolved. The basal genus of the Epiponini is unresolved.



**Figure 4**Bootstrap analysis of morphological characters with 1000 replications for 36 of the species of Mischocyttarini, Ropalidiini, and Epiponini using 33 species of Polistini as outgroups.



**Figure 5**Bootstrap analysis of molecular characters with 1000 replications for the 36 species of Mischocyttarini, Ropalidiini, and Epiponini using 33 species of Polistini as outgroups.



**Figure 6**Bootstrap analysis of all characters with 1000 replications for the 36 species of Mischocyttarini, Ropalidiini, and Epiponini using 33 species of Polistini as outgroups.

#### **Discussion**

#### Relationships in the Polistini

The combined character phylogeny is partly congruent with the earlier phylogeny proposed by Carpenter in 1996, though there are some differences (Figure 7). First, note that the earlier tree is not bootstrapped; Figure 1 is the bootstrapped tree for morphological characters, based on the present sample of species. Results from both studies on the monophyletic origin of the New and Old World Polistini subgenera only found support for the monophyletic origin of the New World Polistini (Fig. 3). In both studies, the Old World Polistini subgenera represent a paraphyletic group. However, the present study showed Polistes sensu stricto as the most basal subgenus (with a bootstrap support of 98%), in contrast to Carpenter [53], where it was the sister group of the New World subgenera (with a bootstrap support of 89%, Fig. 7). The present study found the sister group of the New World subgenera to be the clade of *Polistella*, *Nygmopolistes*, and *Megapolistes*. Several subgenera were absent from the present study (viz. *Gyrostoma*, *Stenopolistes* and *Sulcopolistes*) and it is possible that their absence affected character polarizations obtained within *Polistes*.

In contrast to Carpenter's [53] study, the present results support monophyly of the subgenus *Aphanilopterus* in the strict sense, and of the subgenus *Epicnemius*, albeit based on a smaller number of species.

Polistes sensu stricto is unique in the Polistinae for having social parasites, species that kill their host queen so her workers can rear the brood of the social parasite [12,80-82]. The three social parasite species are monophyletic and most closely related to *P. nimphus* and *P. dominulus*, and less close to *P. gallicus and P. biglumis* [12,82]. The present study agrees that the latter two species are sister

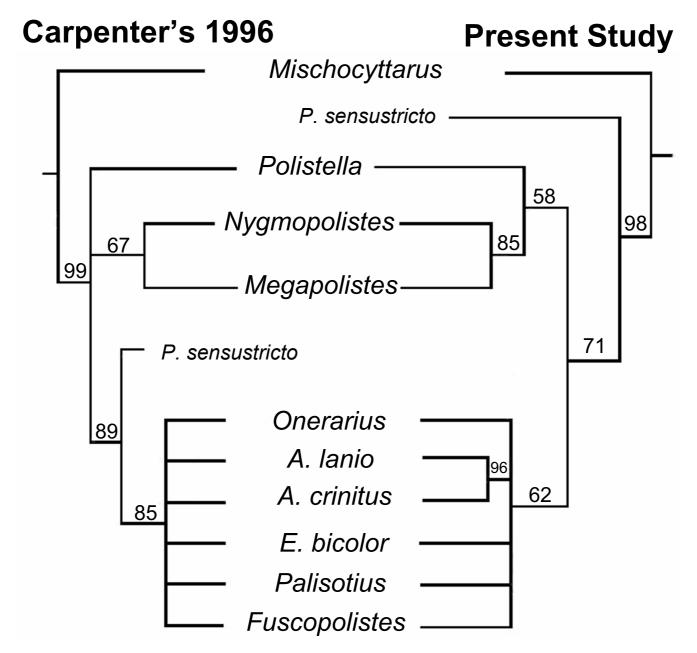


Figure 7
Comparison of the subgenera of *Polistes* phylogeny obtained by Carpenter's 1996 morphological study (Fig. 2.8) and the phylogeny obtained in the present study, including all morphological and molecular characters. Species included from each subgenus are listed in Table 1.

species, less close to *P. nimphus* and *P. dominulus*, but this study does not put these two as sister species. The earlier study did not include morphological characters, and did not include either *P. chinensis* or *P. marginalis* which could account for the differences [82].

### Relationships in the Epiponini, Mischocyttarini, Ropalidiini

The combined character phylogeny is largely congruent with the earlier phylogeny proposed by Carpenter in 1991 (Figure 8). Depending on the tribe, one or the other is

# Carpenter's 1991

# **Present Study**

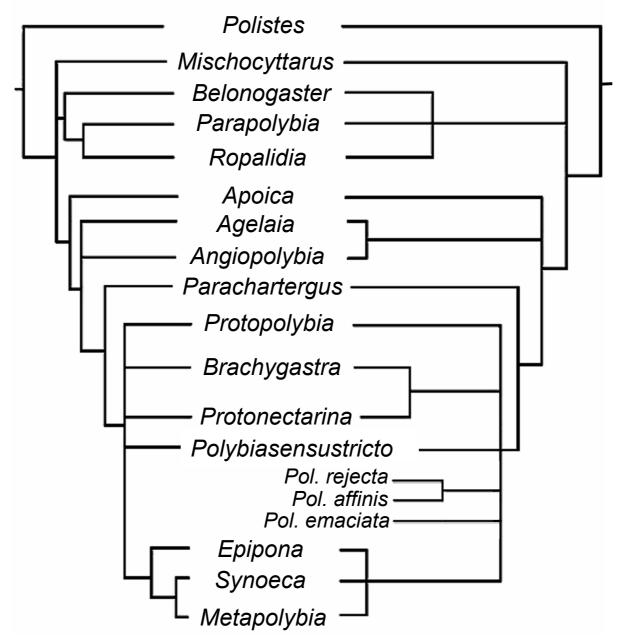


Figure 8

Comparison of the Polistinae subfamily phylogeny obtained by Carpenter's 1991 morphological study and the phylogeny obtained in the present study, including all morphological and molecular characters.

more resolved, but not in major disagreement. Within the tribe Epiponini, of the polytomies observed in the Carpenter's 1991 topology, one was resolved: *Agelaia* and *Angiopolybia* are sister-groups (Fig. 8). The genus *Polybia* in

the present study does not disagree with Carpenter et al.'s [67] conclusion that it was paraphyletic: in the present study it is unresolved, with *P.* (*Formicicola*) *rejecta*, *P.* (*Trichinothorax*) *affinis* and *P.* (*Pedothoeca*) *emaciata* sepa-

rated from the main *P. sensu stricto* clade for the genus. Note that the present study is based on a broader sample of genera than in [67].

In a series of papers Strassmann and Queller argued that a form of worker control of sex ratios was general for the Epiponini [40,83]. This form of worker control meant that colonies did not produce a new generation of queens until the colony had reduced in queen number to one or perhaps no queens. This is important to sociality because such a queen reduction before requeening maintains high relatedness within colonies. The species that they studied this cyclical oligogyny in were Parachartergus colobopterus, Protopolybia exigua, Brachygastra mellifica, Polybia emaciata and Polybia occidentalis [63,83-86]. In addition West-Eberhard documented either cyclical oligogyny or some of its features in three additional genera, Agelaia, Synoeca and Metapolybia [87-89]. Taken together, these studies come from all of the four basal-most lineages of the Epiponini, and also cover 4 of the 6 lineages in our best sampled clade, the one containing *Polybia* (Figure 7). Thus, it seems they are justified in claiming the generality of this form of worker control for the tribe.

#### Importance of molecular and morphological characters

The inclusion of several genetic markers (mitochondrial and nuclear), improved the resolution of the trees obtained from morphology alone. The COI sequence alone did not resolve *Polistes* as a group; combining it with the microsatellites did. While COI and the microsatellite flanking regions did not resolve *Polistella*, adding the repeat regions did so. The use of microsatellite flanking regions and the presence/absence coding system for the repeated regions of the microsatellites proved to be useful in the resolution of some of the branches.

For the last fifteen years, a considerable rise in the use of molecular markers has been observed. The majority of the studies have exclusively included molecular data from mtDNA genes. Even when the information gathered for those studies has been informative, problems with the use of this type of molecular data (saturation synonymous sites with mtDNA; constrains imposed on RNA sites by secondary structure, length variation, etc.) have been considered [25,90]. Unfortunately, few nuclear markers have been used in phylogenetic systematic studies in the past. The search for new, powerful, informative-single copy nuclear markers has increased our wealth of information in systematic studies. At the present time just a few more nuclear markers have been used for insect phylogenetic studies [26,91]. More genes are needed for testing phylogenetic hypotheses. Meanwhile, the use of microsatellite flanking regions represents a valuable tool as nuclear single-copy markers. The wealth of microsatellite data is constantly growing across different taxa. The use of these regions will represent a powerful molecular tool in future studies.

#### **Methods**

#### Species and specimens used

We used a total of 69 species representing the four tribes of the subfamily Polistinae (Table 1). Specimens were either donated by colleagues, or were in our own collections. These specimens included 33 species from the tribe Polistini, 7 from the Mischocyttarini, 7 from the Ropalidini and 22 from the Epiponini. We used the Polistini as the outgroup for the Epiponini+Mischocyttarini+Ropalidiini. We used the latter three tribes as the outgroup for the analysis of the Polistini.

#### Morphological and molecular characters

We used a total of 932 characters, including 95 morphological and behavioral characters (all morphological characters and character states from Carpenter's studies [2,53,67] examined on pinned specimens for this study; larval and behavioral characters and states from citations given in appendixes 1 and 2); a 488 base pair (bp) fragment of the mtDNA COI gene (appendix 3) [92]; a 311 bp fragment of single-copy nuclear flanking sequence of three microsatellite loci (Pbe216AAG [137 bp], Pbe269bAAG [75 bp], and, Pbe411AAT [99 bp] (appendix 4) [52,93], and 38 characters representing the different trinucleotides in the repeat region (not their number; appendix 5 [78]). The repeat regions varied considerably across the four different tribes and across the different subgenera in the tribe Polistini. The coding system for the repeat region was based on presence or absence of each repeat motif and resulted in16 characters for Pbe216AAG, 15 characters for Pbe269bAAG, and 7 characters for Pbe411AAT. For example, the first four characters at Pbe216AAG were GGA, AAA, TAA, GCA, all substituted for AAG within the repeat region [78]. We did not count times a specific motif was repeated because this character is so variable its evolutionary history would be unclear.

## DNA extraction, amplification and sequencing for COI, and microsatellites

We extracted DNA using protocol Strassmann I [94]. Prior to DNA extractions, we stored all specimens either at -80°C or in 100% ethanol at room temperature. PCR reactions followed protocols as in Wilcox et al. [95] for the mtDNA fragment, and Zhu et al. [78] for the microsatellite loci. Sequencing PCR products were completed directly with thermo sequenase radiolabeled <sup>33</sup>P (Thermo Sequenace radiolabeled terminator cycle sequencing Kit, Amersham Life Science). DNA sequences were run on denaturing polyacrylamide gels, dried and exposed to X-ray film. All new DNA microsatellite

Table 2: Numbers of parsimoniously informative and constant characters used in the study. From left to right, for the morphological characters only, and for each of the three types of molecular characters.

	Morphological COI		Microsatellite Flanking Regions	Repeat Region
Parsimoniously Informative	95	207	64	25
Constant	0	204	203	3
Total # of Characters	95	488	311	39

sequences were deposited in Genbank under accession numbers AF119623-AF119660, AF120355-AF120455. COI sequences were deposited in Genbank under accession numbers AY382200-AY382265. The aligned DNA matrix is available at TreeBASE <a href="http://www.treebase.org/treebase/index.html">http://www.treebase.org/treebase/index.html</a>, submission ID number SN1595.

#### Sequence alignment

The sequences for both mtDNA (COI) and for nuclear regions (microsatellite flanking regions) were aligned based on the criterion of maximum parsimony, using the program Malign, specifying a 3:1 change:gap ratio [96]. We occasionally adjusted alignments by eye when Malign gave poor results.

#### Systematic analysis techniques

We used Paup\* 4.0b10 [97], Nona [98], and Winclada [99] to construct the phylogeny, with equal weight for all base-pair substitutions (including the mtDNA COI sequence, [100]). For the COI gene, the analysis was completed with the use of the three coding positions weighted equally and with the first and second coding positions only. The phylogenetic trees were not in conflict by excluding the third coding position.

We completed the phylogenetic analyses following the principles of maximum parsimony, maximum likelihood and distance analysis. As the overall topology was not in disagreement by applying different algorithms, we are only presenting the results obtained based on maximum parsimony. All parsimony analyses were run using approximate searches, due to the large number of species and characters. The runs consisted of 1000 replications of the parsimony ratchet [101] as implemented in Winclada, with 10% character reweighting and holding one tree; 500 replications at the "default amb-poly+" setting and 500 at "amb = poly-." Resulting trees were read into Nona and swapped on with "max\*" (TBR branch swapping). Nona was also used to carry out 1000 random addition sequences as a check. Maximum parsimony trees were first estimated individually for each of the different data sets (morphological and molecular), and then in combination. Gaps were treated as missing characters. Bootstrap analyses with 1000 replications were also run for each data set. Paup\* runs gave similar results as those with Winclada and Nona.

Table 2 shows the number of parsimoniously informative characters and constant characters for the each different set of data used in the study, for the 69 species used.

#### **Authors' contributions**

EA carried out a portion of the molecular genetic studies, participated in the sequence alignment, analysis of the data, and drafted the manuscript. YZ carried out a portion of the molecular genetic studies and participated in the sequence alignment. JMC provided the morphological characters, participated in the analyses and writing. JES conceived of the study, and participated in its design, coordination and writing. All authors read and approved the final manuscript.

#### Acknowledgements

We are thankful to all our colleagues who donated specimens to the study (see Table I). We also thank Barry Sullender for his assistance in the analysis of the characters and David Queller for his insightful comments. EA wants to thank Liam Donohoe for comments on early drafts of the manuscript. This material is based upon work supported by the National Science Foundation under Grant Nos. BIR-9612687, IBN-9808809, IBN-9900975, and DEB-9975351.

#### References

- Eldredge N, Cracraft J: Phylogenetic Patterns and the Evolutionary Proces. Columbia University Press, NY; 1980.
- Carpenter JM: Phylogenetic Relationships and the Origin of Social Behavior in the Vespinidae. In: The social biology of Wasps Cornell University Press, Ithaca, NY; 1991:7-32.
- Cameron SA, Mardulyn P: Multiple molecular data sets suggests independent origins of highly eusocial behavior in bees (Hymenoptera: Apinae). Syst Biol 2001, 50:194-214.
- Nichols R: Gene trees and species trees are not the same. Trends Ecol Evol 2001, 16:358-364.
- Wenzel JW: Evolution of Nest Architecture. In: The social biology of Wasps Cornell University Press, Ithaca, NY; 1991:7-32.
- Brooks DR, McLennan DA: Systematics, ecology, and behavior. Bioscience 1995, 45:687.
- Hennig W: Phylogenetic Systematics. University of Illinois Press Urbana; 1966.
- Hillis DM, Wiens JJ: Molecules versus morphology in systematics. In: Phylogenetic Analysis of Morphological Data Smithsonian Institution Press: 2000.
- Brown WM: Evolution of Animal Mitochondrial DNA. In: Evolution of Genes and proteins Sinauer, Sunderland, MA; 1983:62-88.
- Cameron SA, Mardulyn P: Multiple origins of advanced eusociality in bees inferred from mitochondrial DNA sequences. Proc Natl Acad Sci 1993, 90:8687-8691.

- Arévalo E, Davis SK, Sites JW: Mitochondrial DNA sequence divergence and phylogenetic relationships among eight chromosome races of the Sceloporus grammicus complex (Phrynosomatidae) in central Mexico. Syst Biol 1994, 43:387-418.
- Choudhary M, Strassmann JE, Queller DC, Turillazzi S, Cervo R: Social parasites in polistine wasps are monophyletic: implications for sympatric speciation. Proc Biol Sci 1994, 257:31-35.
- Moore WS: Inferring phylogenies from mtDNA variation: mitochondrial-gene trees versus nuclear-gene trees. Evolution 1995. 49:718-726.
- Hillis DM, Moritz C, Mable BK: Molecular Systematics. Sinauer, Sunderland, MA; 1996.
- MTR Frost DR, Grant T, Titus TA: Phylogenetics of the lizard genus Tropidurus (Squamata: Tropiduridae: Tropidurinae): direct optimization, descriptive efficiency, and sensitivity analysis of congruence between molecular data and morphology. Mol Phyl Evol 2001, 21:352-71.
- Richard M, Thorpe RS: Can microsatellites be used to infer phylogenies? Evidence from population affinities of the Western Canary Island lizard. Mol Phy Evol 2001, 20:.
- Schmitz J, Ohme M, Suryobroto B, Zischler H: The colugo (Cynocephalus variegatus, Dermoptera): the primates' gliding sister. Molecular Biology and Evolution 2002:2308-2312.
- Graur D: Molecular phylogeny and the higher classification of eutherian mammals. Trends Ecol Evol 1993, 8:141-147.
- Naylor GJ, Adams DC: Are the fossil data really at odds with the molecular data? Morphological evidence for cetartiodactyla phylogeny reexamined. Systematic Biology 2001, 50:444-453.
- Schultz TR, Engel MS, Ascher JS: Évidence for the origin of eusociality in the corbiculate bees (Hymenoptera: Apidae). J Kansas Entomol Soc 2001, 74:10-16.
- Nei M: Molecular Evolutionary Genetics. Columbia University Press. NY: 1987.
- Nixon KC, Carpenter JM: On simultaneous analysis. Cladistics 1996, 12:221-241.
- Wiens JJ, Slingluff JL: How lizards turn into snakes: A phylogenetic analysis of body-form evolution in anguid lizards. Evolution 2001, 55:2303-2318.
- Gatesy J, Amato G, Norell M, DeSalle R, Hayashi C: Combined support for wholesale taxic atavism in Gavialine crocodilians. Syst Biol 2003, 52:403-422.
- Brower AVZ, DeSalle R: Patterns of mitochondrial versus nuclear DNA sequence divergence among nymphalid butterfies: the utility of wingless as a source of characters for phylogenetic inference. Insect Mol Biol 1998, 7:73-82.
- Friedlander TP, Regier JC, Mitter C, Wagner DL: A nuclear gene for higher level phylogenetics: phosphoenolpyruvate carboxykinase tracks mesozoic-age divergences within Lepidoptera (Insecta). Mol Biol Evol 1996, 13:594-604.
- Derr JN, Davis SK, Woolley JB, Wharton RA: Variation and the phylogenetic utility of the large ribosomal subunit of mitochondrial DNA from the insect order Hymenoptera. Mol Phyl Evol 1992, 1:338-341.
- Derr JN, Davis SK, Woolley JB, Wharton RA: Reassessment of the 16S rRNA nucleotide sequence from members of the parasitic Hymenoptera. Mol Phyl Evol 1992, 1:338-341.
- Dowton M, Austin AD: Molecular phylogeny of the insect order Hymenoptera: Apocritan relationships. Proc Natl Acad Sci 1994, 91:9911-9915.
- Dowton M, Austin AD: Increased genetic diversity in mitochondrial genes is correlated with the evolution of parasitism in the Hymenoptera. J Mol Evol 1995, 41:958-965.
- Dowton M, Austin AD, Antolin MF: Evolutionary relationships among the Braconidae (Hymenoptera: Ichneumonoidea) inferred from partial 16s rDNA gene sequences. Ins Mol Biol 1998, 7:129-150.
- Kambhampati S, Volkl W, Mackauer M: Phylogenetic relationships among genera of Aphidiinae (Hymenoptera: Braconidae) based on DNA sequence of the mitochondrial 16S rRNA gene. Syst Entomol 2000, 25:437-445.
- Whiting MF, Carpenter JC, Wheeler QD, Wheeler WC: The Strepsiptera problem: phylogeny of the holometabolous insect orders inferred from 18S and 28S ribosomal DNA sequences and morphology. Systematic Biology 1997, 46:1-68.

- Giribet G, Rambla M, Carranza S, Bagun J, Riutort M, Ribera C: Phylogeny of the Arachnid Order Opiliones (Arthropoda) Inferred from a Combined Approach of Complete 18S and Partial 28S Ribosomal DNA Sequences and Morphology. Molecular Phylogenetics and Evolution 1999, 11:296-307.
- Yeates DK, Wiegmann BM: Congruence and controversy: Toward a Higher-Level Phylogeny of Diptera. Annual Review of Entomology 1999:44.
- Schulmeister S, Wheeler WC, Carpenter JM: Simultaneous analysis of the basal lineages of Hymenoptera (Insecta) using sensitivity analysis. Cladistics 2002, 18:455-484.
- Schmitz J, Moritz RFA: Molecular phylogeny of Vespidae (Hymenoptera) and the evolution of sociality in wasps. Mol Phyl Evol 1998, 9:183-191.
- Carpenter JM: On "Molecular Phylogeny of Vespidae (Hymenoptera) and the Evolution of Sociality in Wasps. Am Mus Novitat 2003, 3389:1-20.
- Tautz D: Hypervariability of simple sequences as a general source for polymorphic DNA markers. Nucleic Acids Res 1989, 17:6463-6470.
- 40. Queller DC, Strassmann JE, Hughes CR: Microsatellites and kinship. Trends Ecol Evol 1993, 8:285.
- Choudhary M, Strassmann JE, Solis CR, Queller DC: Microsatellite variation in social insects. Biochem Genet 1993, 31:87-95.
- Queller DC, Strassmann JE, Hughes CR: Genetic relatedness in colonies of tropical wasps with multiple queens. Science 1988, 242:1155-1157.
- Estoup A, Scholl A, Pouvreau A, Solignac M: Monoandry and polyandry in bumble bees (Hymenoptera, Bombinae) as evidenced by highly variable microsatellites. Mol Ecol 1995, 4:89-93.
- Bowcock AM, Ruiz-Linares A, Tomb\fohrde J, Minch E, Kidd JR, Cavalli-Sforza LL: High resolution of human evolutionary trees with polymorphic microsatellites. Nature 1994, 368:455-457.
- Angers B, Bernatchez L: Complex evolution of a salmonid microsatellite locus and its consequences in inferring allelic divergence from size information. Mol Biol Evol 1997, 14:230-238.
- 46. Franck P, Garnery L, Solignac M, Cornuet JM: The origin of West European subspecies of honeybees (Apis mellifera): New insights from microsatellite and mitochondrial data. Evolution 1998, 52:1119-1134.
- Hamilton WD: The genetical evolution of social behaviour. J Theor Biol 1964, 7:1-16.
- Pamilo P: Genetic relatedness and evolution of insect sociality. Behav Ecol Sociobiol 1984, 15:241-248.
- Pamilo P, Crozier RH.: Evolution of Social Insect Colonies: Sex Allocation and Kin Selectio. Oxford University Press; 1996.
- Strassmann JE, Nguyen JS, Arévalo E, Cervo R, Zacchi F, Turillazzi S, Queller DC: Workers produce males only after queen death in Polistes gallicus, a Mediterranean social wasp. Journal of Evolutionary Biology 2003, 16:254-259.
   Carpenter JM: Biogeographic patterns in the Vespidae
- Carpenter JM: Biogeographic patterns in the Vespidae (Hymenoptera), two views of Africa and South America. In: Biological relationships between Africa and South America New Haven, CT: Yale University Press; 1993.
- Ezenwa VO, Peters JM, Hastings M, Zhu Y, Arévalo E, Seppä P, Pederson JS, Zacchi F, Queller DC, Strassmann JE: Ancient conservation of microsatellite loci in polistine wasps. Mol Phyl Evol 1998, 9:168-177.
- Carpenter JM: Phylogeny and biogeography of Polistes. In Natural history and evolution of paper wasps Edited by: Turillazzi S, West-Eberhard MJ. Oxford Univ Press; 1996.
- Jeanne RL: Evolution of social behavior in the Vespidae. Annu Rev Entomol 1980, 25:371-396.
- Jeanne RL: The swarm-founding Polistinae. In: The social Biology of Wasps Ithaca, NY: Cornell University Press; 1991.
- Gadagkar R: Belonogaster, Mischocyttarus, Parapolybia, and independent founding Ropalidia. In: The Social Biology of Wasps Edited by: KRaR Matthews. Ithaca, NY: Cornell University Press; 1991:149-190.
- 57. Keeping MG: Reproductive and worker castes in the primitively eusocial wasp Belonogaster petiolata (DeGeer) (Hymenoptera: Vespidae): evidence for pre-imaginal differentiation. J Insect Physiol 2002, 48:867-879.

- Strassmann JE, Queller DC, Hughes CR: Constraints on independent nesting by Polistes foundresses in Texas. In: Chemistry and Biology of Scial Insects Edited by: JEaH Rembold. Munich: Verlag J Peperny; 1987:379-380.
- Reeve HK: Polistes. In: The social Biology of Wasps Edited by: KRaR Matthews. Ithaca, NY: Cornell University Press; 1991:99-148.
- Wenzel JW, Carpenter JM: Comparing methods: Adaptive traits and tests of adaptation. In: Phylogenetics and ecology Edited by: PEaRI Vane-Wright. London: Academic Press; 1994:79-101.
- O'Donnell S, Jeanne RL: The nest as fortress: defensive behavior of Polybia emaciata, a mud-nesting eusocial wasp. J Insect Sci 2002. 2:.
- Ezenwa VO, Henshaw M, Queller DC, Strassmann JE: Patterns of buzz running, a swarm initiation behaviour, in the neotropical wasp, Parachartergus colobopterus. Insect Soc 1998, 45:445-456.
- Hastings MD, Queller DC, Eischen F, Strassmann JE: Kin selection, relatedness, and worker control of reproduction in a largecolony epiponine wasp, Brachygastra mellifica. Behav Ecol Sociobiol 1998, 9:573-581.
- 64. Herman RA, Queller DC, Strassmann JE: The role of queens in colonies of the swarm-founding wasp Parachartergus colobopterus. Anim Behav 2000, 59:841-848.
- Arévalo E, Strassmann JE, Queller DC: Conflicts of interest in social insects: male production in two species of Polistes. Evolution 1998, 52:797-805.
- Foster KR, Ratnieks FLW: Paternity, reproduction and conflict in vespine wasps: a model system for testing kin selection predictions. Behav Ecol Sociobiol 2001, 50:1-8.
- Carpenter JM, Kojima J, Wenzel JW: Polybia, Paraphyly, and Polistine Phylogeny. Am Mus Novitat 2000, 3298:1-24.
- Reid JA: On the classification of the larvae of the Vespidae. Trans R Entomol Soc London 1942, 93:285-331.
- Dias Filho MM: Contribuição à morfologia de larvas de vespídeos sociais do Brasil (Hymenoptera, Vespidae). Rev Bras Entomol 1975, 19:1-36.
- Wheeler GC, Wheeler J: Larvae of some eusocial bees and wasps. Contrib Sci 1979, 321:1-19.
- 71. Nelson JM: External morphology of Polistes (paper wasp) larvae in the United States. Melanderia 1982, 38:1-29.
- Yamane S, Okazawa T: Mature larvae of some polistine wasps from Papua New Guinea and Fiji, with notes on larval characters of the Old World and Oceanian Polstinae (Hymenoptera: Vespidae). Rep Fac Sci Kagoshima Univ Earth Sci Biol 1981:65-75.
- Kojima J, Yamane S: Systematic study of the mature larvae of Oriental polistine wasps (Hymenoptera: Vespidae) (1) Species of Ropalidia and Polistes from Sumatra and Java Islands. Rep Fac Sci Kagoshima Univ Earth Sci Biol 1984, 17:103-127.
- Kojima J, Keeping MG: Larvae of Belonogaster juncea colonialis Kohl and B. petiolata (Degeer) (Hymenoptera: Vespidae). J Entomol Soc Sth Africa 1985, 48:233-239.
- Kojima J: Descriptions of mature larvae of eight Australian Polistinae (Hymenoptera: Vespidae). J Aust Ent Soc 1987, 26:141-148.
- Kojima J: Larvae of social wasps (Insecta: Hymenoptera, Vespidae). Nat Hist Bull Ibaraki Univ 1998, 2:7-227.
- Wenzel JW: Application of the biogenetic law to behavioral ontogeny: A test using nest architecture in paper wasps. J Evol Biol 1993, 6:229-247.
- Zhu Y, Queller DC, Strassmann JE: A phylogenetic perspective on sequence evolution in microsatellite loci. J Mol Evol 2000, 50:324-338.
- Richards OW: The Social Wasps of the Americas, Excluding the Vespinae. London: British Museum (Natural History) 1978.
- Cervo R, Lorenzi MC, Turillazzi S: On the strategies of host nest invasion in three species of Sulcopolistes, social parasites of Polistes wasps. Actes Coll Insectes Soc 1990, 6:69-74.
- 81. Carpenter JM, Strassmann JE, Turillazzi S, Hughes CR, Solis CR, Cervo R: Phylogenetic relationships among paper wasp social parasites and their hosts (Hymenoptera: Vespidae: Polistinae). Cladistics 1993, 9:129-146.
- Carpenter JM: Phylogenetic relationships among European Polistes and the evolution of social parasitism (Hymenoptera: Vespidae, Polistinae). Mém Mus Natl Hist Nat 1997, 173:135-161.

- Strassmann JE, Queller DC, Solís CR, Hughes CR: Relatedness and queen number in the Neotropical wasp, Parachartergus colobopterus. Anim Behav 1991. 42:461-70.
- colobopterus. Anim Behav 1991, 42:461-70.

  84. GK Strassmann JE, Queller DC, Hughes CR: Demographic and genetic evidence for cyclical changes in queen number in a neotropical wasp, Polybia emaciata. Am Nat 1992, 140:363-72.
- 85. SJ Gastreich KR, Queller DC: Determinants of high genetic relatedness in the swarm-founding wasp, Protopolybia exigua. Ecology Ethology and Evolution 1993, 5:529-539.
- 86. Queller D, Strassmann J, Solís C, Hughes C, Moralez DeLoach D: selfish A strategy of social insect workers that promotes social cohesion. *Nature* 1993, **365**:639-641.
- 87. West-Eberhard M: Temporary queens in Metapolybia wasps: Nonreproductive helpers without altrusim. Science 1978, 200:441-443.
- West-Eberhard M: Intragroup selection and the evolution of insect societies. In: Natural Selection and Social Behavior Edited by: DT RD Alexander. New York: Chiron Press; 1981:3-17.
- 89. West-Eberhard M: The genetic and social structure of polygynous social wasp colonies (Vespidae: Polistinae). In: Social Insects in the Environment: Proceedings of the 11th Interantional Congress of the IUSSI Edited by: BM GK Veeresh, Viraktamath CA. New Delhi: Oxford and IBH; 1990:254-255.
- 90. Palumbi SR: Rates of molecular evolution and the fraction of nucleotide positions free to vary. J Mol Evol 1989, 29:180-187.
- Cho S, Mitchell A, Regier JC, Mitter C, Poole RW, Friedlander TP, Zhao S: A highly conserved nuclear gene for low-level phylogenetics: elongation factor la recovers morphology-based tree for heliothine moths. Mol Biol Evol 1995, 12:650-656.
- Simon C, Frati F, Beckenback A, Crespi B, Liu H, Flook P.: Evolution, wighting and phylogenetic utility of mitochondrial gene sequences and a compilation of conserved polymerase chain reaction primers. Ann Entomol Soc Am 1994, 87:651-701.
- Strassmann JE, Barefield K, Solís CR, Hughes CR, Queller DC: Trinucleotide microsatellite loci for a social wasp, Polistes. Mol Ecol 1997, 6:97-100.
- Strassmann JE, Solís CR, Peters JM, Queller DC: Strategies for finding and using highly polymorphic DNA microsatellite loci for studies of genetic relatedness and pedigrees. In: Molecular Methods in Zoology and Evolution Edited by: JFaS Palumbi. New York, NY: Wiley; 1996:163-180. 528-549
- Wilcox TP, Hugg L, Zeh JA, Zeh DW: Mitochondrial DNA sequencing reveals extreme genetic differentiation in a cryptic species complex of neotropical pseudoscorpions. Mol Phyl Evol 1997, 7:208-216.
- W Wheeler, Gladstein D: MALIGN. In: Book MALIGN 2.7th edition. City: American Museum of Natural History; 1998.
- 97. Swofford DL: PAUP\*: Phylogenetic Analysis Using Parsimony (and Other Methods). In: Book PAUP\*: Phylogenetic Analysis Using Parsimony (and Other Methods) 4.0b10 for Macintoshth edition. City: Florida State University; 2002.
- Goloboff PA: NONA. In: Book NONA version 2th edition. City: Program and documentation. Fundación e Instituto Miguel Lillo; 1999.
- Nixon KC: Winclada. In: Book Winclada version 1.0th edition. City: Published by the author; 2002.
- Källersjö M, Albert VA, Farris JS: Homoplasy Increases Phylogenetic Structure. Cladistics 1999, 15:91-93.
- Nixon K: The Parsimony Ratchet, a new method for rapid parsimony analysis. Cladistics 1999, 15:407-414.